FRIENDLY



UK FERTILISER DECLARATION

NPK fertiliser 22-5-5 containing urea formaldehyde:

Nitrogen (N) total	22.0%
Ammoniacal nitrogen (N)	3%
Ureic nitrogen (N)	10.8%
Nitrogen from urea formaldehyde (N)	8.2%
Nitrogen from urea formaldehyde only	
soluble in hot water	5.6%
Nitrogen from urea formaldehyde	
soluble in cold water	2.8%
Phosphorus pentoxide (P2O5) total	5.0%
Phosphorus pentoxide (P2O5) soluble	
in neutral ammonium citrate and in water	4.6%
Phosphorus pentoxide (P ₂ O ₅)	
soluble in water	4.3%
Potassium oxide (K ₂ O) soluble in water	5.0%

ROI FERTILISER DECLARATION

NPK fertiliser 22-2.2-4.2

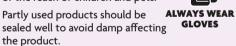
Nitrogen (N) total	22.0%
Ammoniacal nitrogen (N)	2.8%
Ureic nitrogen (N)	10.8%
Phosphorus (P) total	2.2%
Phosphorus (P) soluble in neutral	
ammonium citrate and in water	2.0%
Phosphorus (P) soluble in water	1.9%
Potassium (K) soluble in water	4.2%K



Keep children and pets away from treated areas until granules have been watered in and dried.

STORAGE

Store in original packaging in a dry place, away from direct sunlight, out of the reach of children and pets.



Net weight:

4kg C









Evergreen Garden Care UK Ltd, 1 Archipelago, Lyon Way, Frimley, Surrey GU16 7ER

EU Importer: Evergreen Garden Care France SAS, 4 Allée des Séquoias, 69760 LIMONEST, FRANCE, Tel: +353 818 882 479

Made under licence from OMS Investments, Inc. Miracle-Gro® is the trademark of OMS Investments, Inc.

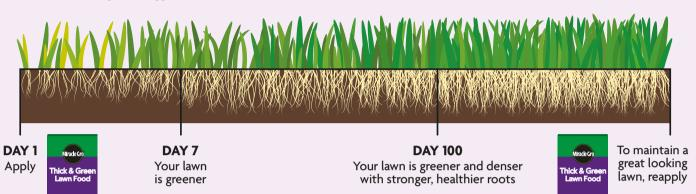
WHY USE MIRACLE-GRO® THICK & GREEN LAWN FOOD?

Our slow release formula releases nutrients for 100 days, giving you a thicker, healthier lawn with stronger roots.

By using this feed, you'll reduce surge growth that leads to more mowing and clogged robot mowers.

Instead your lawn will grow steadily throughout the season.

After feeding, your lawn will be tougher, greener and more resilient with healthier roots.



INSTRUCTIONS FOR USE



WHEN TO USE

- Apply from March September when the weather is fair, soil is damp and no risk of frost or imminent heavy rain.
- Water thoroughly after application.
- Avoid mowing the lawn for 4 days before and after application.
- Apply at least 6 weeks after seeding or turfing a new lawn.
- Feeds your lawn for 100 days.

HOW TO USE

FOR BEST RESULTS WE RECOMMEND USING A MIRACLE-GRO® SPREADER.

Spreader Settings

Miracle-Gro® Handy Spreader	2
Miracle-Gro [®] Drop Spreader	5.5
Miracle-Gro® Rotary Spreader	26.5

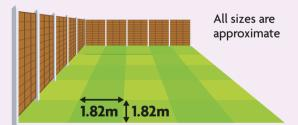
APPLY BY HAND

- ■ Apply at an individual dose of 20g per square metre. For a visual guide to the correct application rate, first spread the recommended amount over a small measured area.
- Areas for treatment must be marked out to ensure even application.



HOW MUCH TO USE

- This pack treats 200m2 (20m × 10m).
- To determine the size of your lawn multiply the length by the width in metres.
- Alternatively a lawn with 8 × 8 standard fence panels (1.82m width), will cover approx 200m².





AFTER USE

- Do not re-seed or turf for at least 6 weeks after application.
- Do not mow for 4 days from application for best results, mow regularly.
- ₩ When using a spreader, pour any leftover product back into the original packaging and wash the spreader thoroughly over the lawn to remove all product clinging to the spreader. Allow the spreader to dry before safe storage.
- Wash hands after use and before eating and drinking.



Thick & Green Lawn Food

ALL YEAR ROUND LAWN CARE brought to you by Miracle-Gro®



SPRING TO ACTION

Give your lawn the best start; Scarify and aerate

Feed your lawn with Miracle-Gro Thick & Green Lawn Food to encourage thick, healthy growth.

Repair patches with Miracle-Gro® Patch Magic®.



SUMMER MAINTENANCE

Keep your lawn at its best;

Mow regularly.

Water, especially in dry spells. Feed again with Miracle-Gro® Thick & Green Lawn Food for







Repair damage and protect over the winter

Overseeding thickens and repairs patches.

Feed with Miracle-Gro® Autumn Lawn Food.







