

Evergreen® Super Seed

3 in 1 Lawn Seed, Feed & Soil Enricher

The ultimate **3IN1** blend of Seed, Feed and Soil Enricher to give you a thicker denser lawn







ryegrass to create a thick and tough lawn.



CONTROLLED



re-balance the soil nutrient levels.



EVERGREEN[®] **Super Seed**

3 in 1 Lawn Seed. Feed & Soil Enricher

UK Fertiliser Declaration

Nitrogenuous fertiliser 6-0-0 (urea):	
Nitrogen (N) total	6.0%

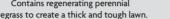
Rol Fertiliser Declaration

Low nutrient urea type fertiliser 6-0-0:		
Nitrogen (N) total	6.0%	
Ureic Nitrogen (N)	6.0%	



66.6% (666g) seed 16.7% (167g) feed (poly-S NPK 38-0-0) 16.7% (167g) gypsum





THE 'SUPER' SEED Miracle-Gro[®] Super Seed contains a specially selected variety of perennial ryegrass that regenerates and spreads by itself to create a thicker denser lawn.

This special seed combined with slow release lawn food and soil enricher makes it the ultimate seeding solution for growing **new lawns**, **thickening** thin lawns or repairing patches.

INSTRUCTIONS FOR USE

Rake

Rake the area to remove all weeds, stones or dead grass. If over-seeding ensure you mow the grass short first. Lightly cover the area with Miracle-Gro® Lawn Dressing. Level and firm by treading the soil.

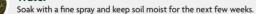
Shake

Shake the box to mix the seeds. If over-seeding apply 30g/m² (approx a handful) and for new lawns or bare patches 52g/m². Using the handy sprinkler on the side of pack, create a criss-cross pattern by sowing half the seed from left to right and the rest from top to bottom. Gently rake in and tread the seeds into the soil.

Water

DAYS

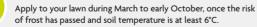
Oct



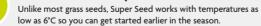
When will I see the results?

In ideal conditions when the soil is moist, grass will start to appear from 9 days. In less favourable conditions allow 10-14 days.

When do I use it?







For more information and key gardening tips visit our website at: miracle-gro.co.uk or call +44 (0)1276 401 300

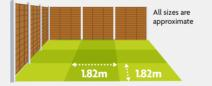


©2018, Evergreen Garden Care UK Ltd. 1 Archipelago, Lyon Way, Frimley, Surrey GU16 7ER. Made under licence from OMS Investments, Inc. Miracle-Gro® is the trademark of OMS Investments, Inc.



This pack will overseed an existing lawn of approx 33m² or create a new lawn of approx 19m².

To determine the size of your lawn multiply the length by the width in metres. Alternatively a lawn with 3 by 3 standard fence panels (1.82m width), will cover approx 33m².



See side of pack for spreader settings.

Mowing

The grass can be trimmed when 5-8cm. Each time you mow, lower blade height a level until it's at 2.5cm. Do not cut more than 1/3 off the growth at any one time.

Children and pets

It's fine to use this product in gardens with children and pets, but little feet can damage developing seeds, so it's best to keep them off the treated areas until the grass has established.



Spreader settings

OVERSEEDING (30g/m²)

EverGreen® Wizz™ Year-Round Spreader 5.25 (and then cover each area twice)

8

EverGreen® Easy Spreader+

NEW LAWNS OR BARE PATCHES (52g/m²)

EverGreen® Wizz™ Year-Round Spreader (and then cover each area three times)

EverGreen® Handy Spreader (and then cover each area four times)

EverGreen® Easy Spreader+ 6.5 (and then cover each area twice)

EvenGreen® Drop Spreader 13.5

(and then cover each area twice)

EasyGreen® Rotary Spreader 28 (and then cover each area twice)

